Investor Briefing

FY24 Q3 Results

Reported October 24th, 2024



Forward-looking statements and Regulation G Disclosure Statement

Forward-looking statements

This presentation may contain "forward-looking statements" within the meaning of the Private Securities Litigation Reform Act of 1995. The words "believe," "expect," "anticipate," "will," "plan," and similar expressions identify forward-looking statements, which speak only as of the date the statement was made. Such statements may include commentary on plans, products and lines of business, marketing arrangements, reinsurance programs and other business developments and assumptions relating to the foregoing. Forward-looking statements are inherently subject to risks and uncertainties, some of which cannot be predicted or quantified, including those risks and uncertainties described under the heading "Risk Factors" and "Liquidity and Capital Resources" in our 2023 Annual Report on Form 10-K, and supplemented in our subsequent Quarterly Reports on Form 10-Q. Future results could differ materially from those described, and the Company disclaims any intention or obligation to update or revise any forward-looking statements, whether as a result of new information, future events, or otherwise. For further information regarding risk factors that could affect the Company's operations and future results, refer to the Company's reports filed with the Securities and Exchange Commission, including the Company's Annual Report on Form 10-K and the most recent quarterly reports on Form 10-Q.

Regulation G Disclosure Statement and Key Performance Indicators

This presentation includes financial results with respect to adjusted return on common equity, and adjusted earnings per share, which are non-GAAP financial measures as defined by the SEC's Regulation G. Non-GAAP financial measures should be viewed as supplementing, and not as an alternative or substitute for the Company's financial results prepared in accordance with GAAP. Reconciliations of such non-GAAP financial measures in this presentation to the most comparable GAAP financial measures can be found in the Company's earnings release for the third quarter of 2024, filed with the SEC as an exhibit to a Current Report on Form 8-K on October 24, 2024, and also available on the Company's website at https://universalinsuranceholdings.com under "Investors" with the subheading of "Earnings Releases." For more information regarding our key performance indicators, please refer to the section titled "Management's Discussion and Analysis of Financial Condition and Results of Operations – Key Performance Indicators" in our forthcoming Quarterly Report on Form 10-Q for the quarter ended September 30, 2024.

Universal Insurance Holdings (UVE) Overview

Doing business Withdrew Licensed MN IΑ NC GA

Leading holding company of personal residential homeowners insurance and services

~\$1.9B

FY23 Direct Premiums Written*

~7%

5-year average return on common equity*

19

States actively doing business

~840K

Customer policies managed

>1,050

Full time equivalent employees

9,900

Independent agents in the distribution channel*

A UPCIC & APPCIC

Demotech financial stability rating

A-UPCIC & APPCIC

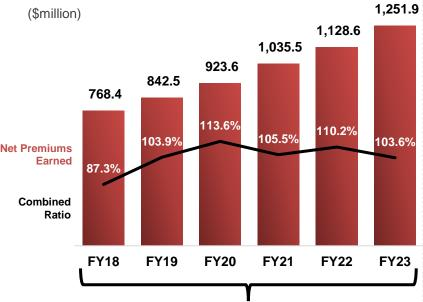
Kroll insurer financial strength rating

^{*}As of December 31, 2023

^{**}In 2023, UPCIC filed with its regulators in Hawaii to withdraw from the state, with the withdrawal and nonrenewal of policies expected to be completed within the next year.

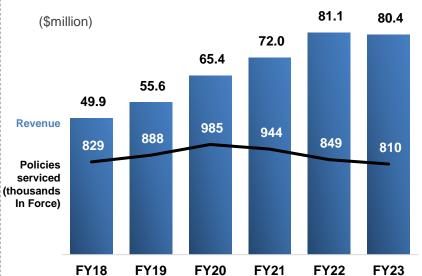
Financial Overview

Underwriting



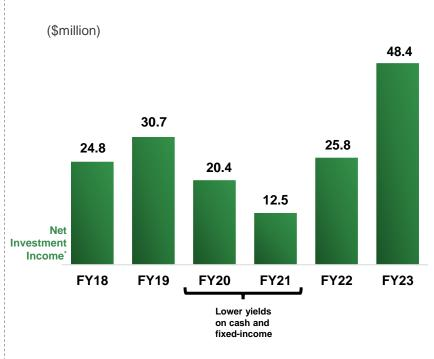
- Driven by catastrophe retention events & attritional loss severity and frequency
- Protection Solutions: Insurance for personal residential homeowners, renters/tenants, condo unit owners, dwelling/fire, allied lines, other structures, personal property, liability and articles coverages, in addition to commercial residential multi-peril.
- Claims Management: Claims processing and adjustment from claim inception to conclusion.

Non risk-bearing insurance



- Risk Management: Advises on actuarial analysis, distribution, claims payment and policy administration, underwriting and reinsurance negotiations.
- Distribution: Markets and sells insurance products through independent agents and direct-to-consumer online distribution platforms.

Investments



- **Fixed Income:** Focused on preservation of capital and liquidity for claims payments.
- Equity Securities and Real Estate: Seeks capital appreciation and diversification.

Organized around protection and insurance systems capabilities ...







PROTECTION SOLUTIONS

UNIVERSAL **PROPERTY**





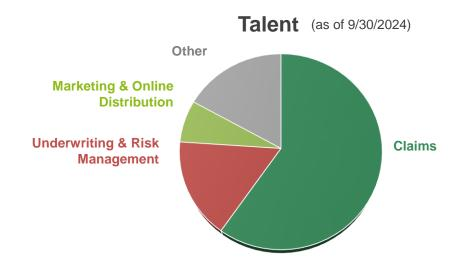
... with an end-market focus across the insurance value chain

Policy administration / **Pricing / Underwriting** Distribution **Claims Risk Management Products** back office BLUE ATLANTIC REINSURANCE CORPORATION EVOLUTION RISK ADVISORS EVOLUTION RISK ADVISORS UNIVERSAL (in partnership with Blue Atlantic) (in partnership with Evolution) PROPERTY **Independent Agents** Clovered* American Platinum PROPERTY AND CASUALTY INSURANCE COMPANY WICKLOW Claims management Insurance offerings Actuarial analysis / Customer experience / Policy execution Reinsurance programs Risk selection Channel management Product specifications Quotes / binding / issuing / Risk / Catastrophe Actuarial analysis renewals Inspection Direct-to-consumer assessment Sales and Marketing Payments & Collections

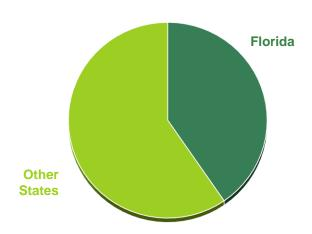
Proven track record ...



... backed by the strength of our employees and agents



Independent agent distribution channel (as of 12/31/2023)





Risk Management

- In-house reinsurance and actuary experience
- In-house claims and underwriting teams



Service

- Strong partner relationships
- Quality customer advocates



Training

- In-house and third party best practices training
- Technology-enabled point of sale tools



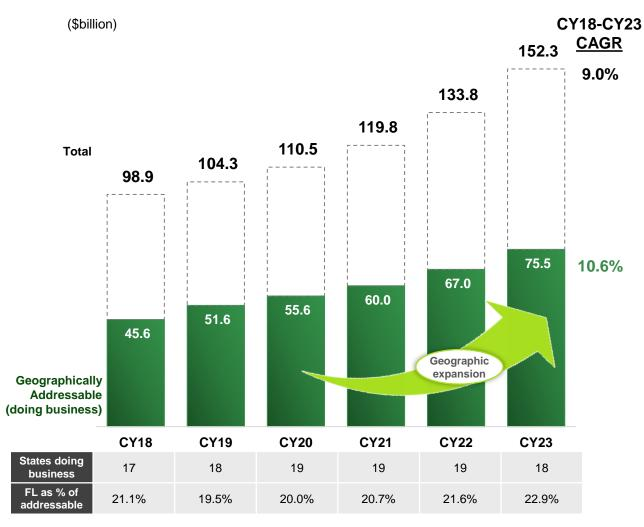
Compensation

- Attractive commission and performance based incentives
- Strong talent retention management

Large and growing Homeowners Multi-peril (MP) insurance opportunity

P&C Industry Homeowners MP Direct Premiums Written

(U.S. & territories Homeowners Multi-Peril)



Opportunistic expansion

Price

 Focus on rate adequate markets and positioning for market dislocation events

Customer Experience

 Leveraging domain expertise in CAT-exposed conditions to provide seamless experience across the insurance value chain

Diversification

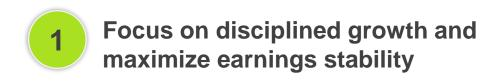
- Provide earnings stability and reinsurance pricing benefits from risk profile improvements
- Writing business in 11 out of the largest 15 states in America*

Multi-year strategic priorities – Strengthening the foundation


Core franchises













Make customer service and continuous improvement a way-of-life

Risk Management

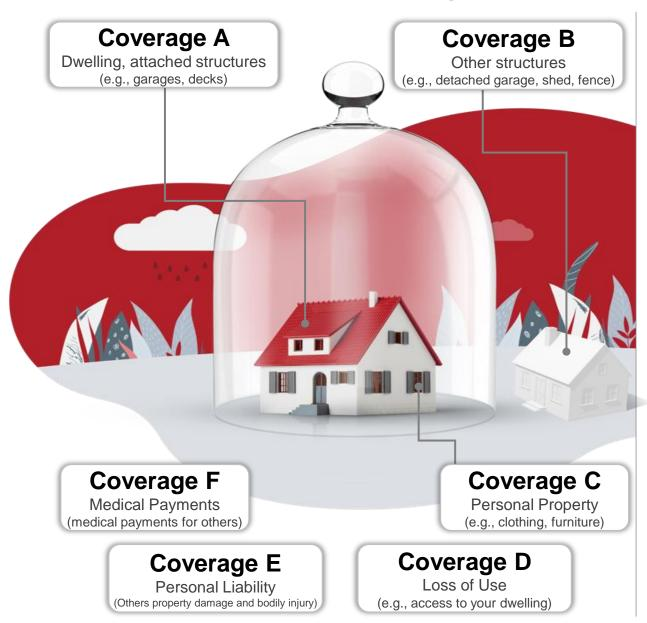
Claims Management

Underwriting



Overview of insurance offerings

Homeowners coverage



Products offered

Form Type



- HO2 Broad Form (named perils only)
- HO3 Special Form (Most common)
- HO5 Comprehensive Form
- HO8 Modified Coverage Form



Homeowners

HO6 – Condo Form (individual condo unit owner)





HO4 – Renters Form (tenant occupant)





- DP1 Named peril only rental or investment property
- DP2 Named perils only more comprehensive
- DP3 Open Peril policies





HO3 – Special Form (Property values in excess of \$1M)

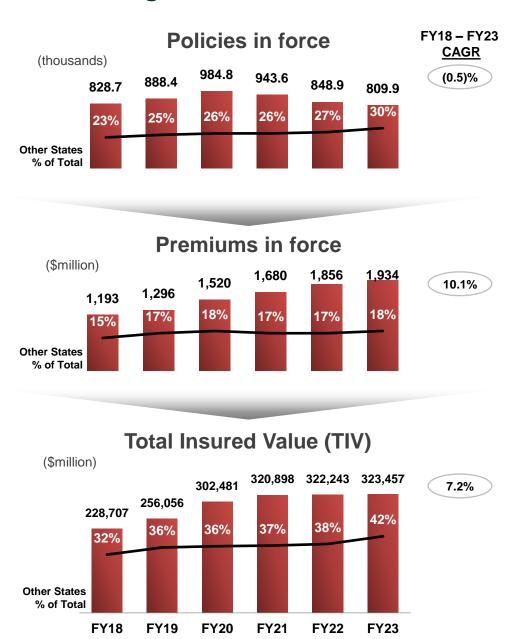




- CP10 Business & Personal Property Form (e.g., HOA's, Apartments)
- CP17 Condo Property Form



Underwriting



Industry trends

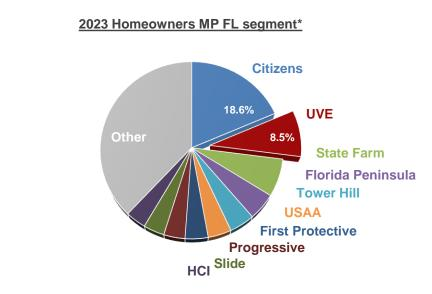
- Primary rate increases improving rate adequacy
- Competitor constraints creating opportunities
- Florida legislature eliminated one-way attorney fees and assignment-of-benefits, shortened the claims filing deadline to one year and took steps to reduce the competitiveness of Citizens' (FL's state-run insurer of last resort)
- Catastrophe reinsurance pricing hardening
- Inflationary pressures on replacement costs
- Heightened frequency of weather events

UVE organically grew into a top provider in FL

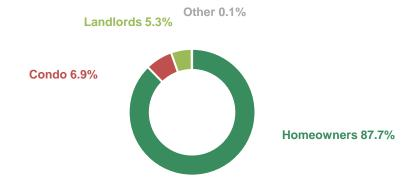
FL Direct premiums written growth



Top homeowners insurance provider in FL



2023 UVE FL Homeowners MP by product



Leverage domain expertise in FL for geographic diversification and opportunistically grow commission base

Geographic Expansion



*In 2023, UPCIC filed with its regulators in Hawaii to withdraw from the state, with the withdrawal and nonrenewal of policies expected to be completed within the next year.

Complementary lines expansion (partners)









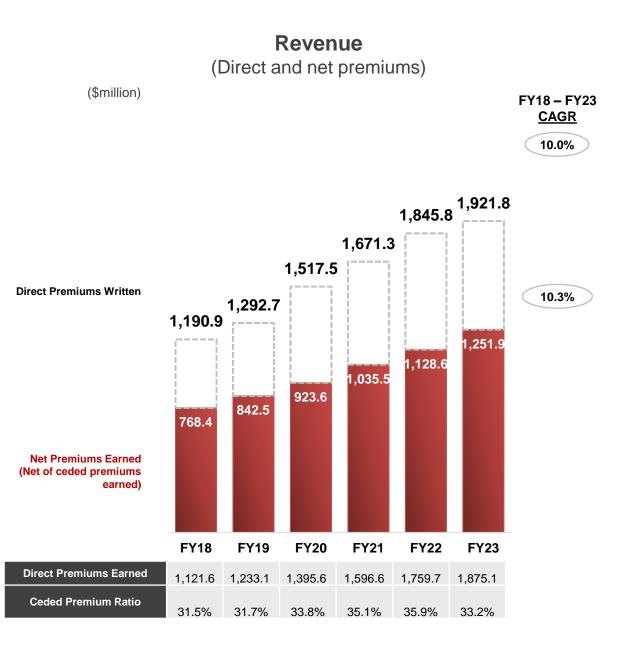






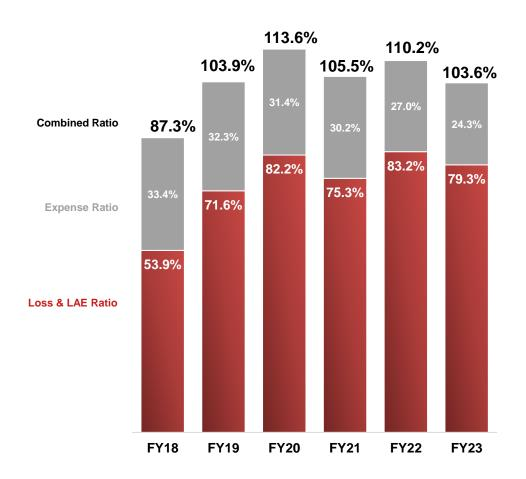


Performance



Consolidated GAAP Combined Ratio

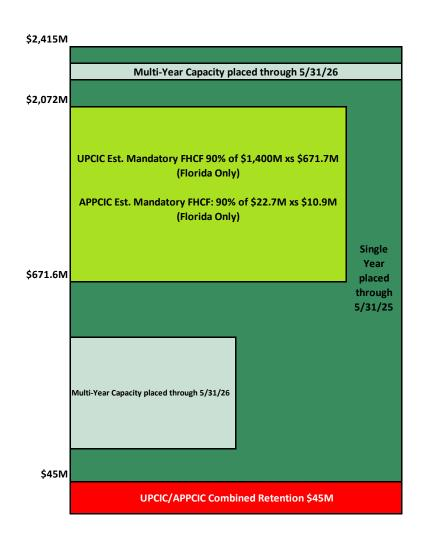
(Related expense / Net premiums earned)

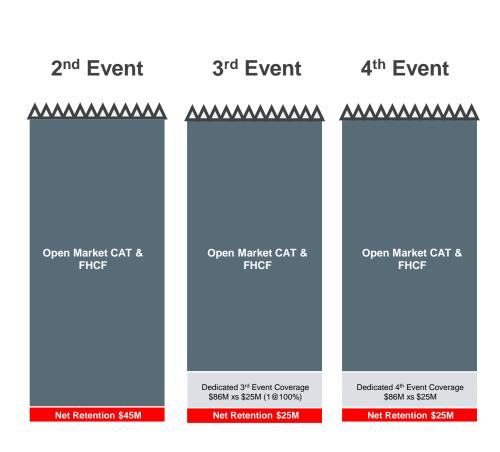


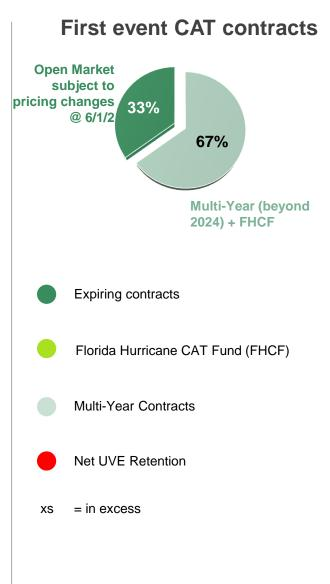
Resilient balance sheet supported by robust reinsurance program (UNIVERSAL All States)



1st Event coverage up to \$2.415B



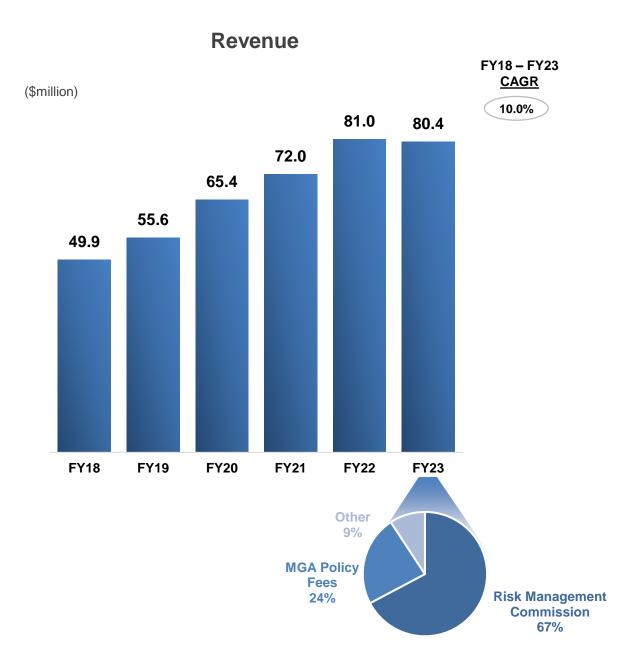




Non risk-bearing insurance



Non risk-bearing insurance revenues



Industry trends



Revenues enhanced by hardening of primary rate increases



Technology-enabled innovation improving the customer experience and operational efficiencies

NEUTRAL

Broker consolidation and customer expectations increasing

NEUTRAL

Large scale, technology-enabled disruptors pose opportunities and threats to distribution

Risk Management

Catastrophe modeling





In-house reinsurance brokers, underwriters and licensed actuaries with insurance and reinsurance experience

Daily operations catastrophe modeling utilizing licensed AIR and RMS models

Exposure management through proprietary Internal Profitability Measure (IPM) models and rate level scenario analysis

Reinsurance partners

Largest participants:









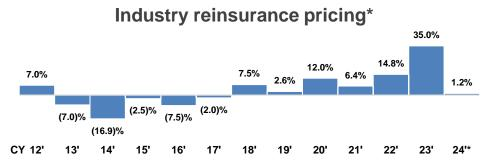






Strong relationships with traditional reinsurance partners

99% of capacity A or better A.M. Best rating for all reinsurance partners

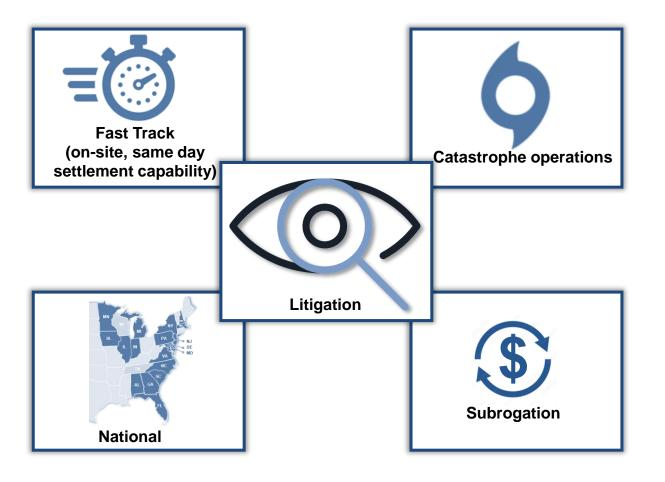


Utilize single and multi-year capacity and actively monitor pricing trends

Reinsurance brokerage through in-house intermediary Blue Atlantic Reinsurance Company (BARC) in partnership with in-house MGA Evolution Risk Advisors and world's largest third party reinsurance brokers

Claims management structure

Teams functionally organized around demand ...



... with significant experience

Billions of dollars in claims paid or incurred*

Streamlined processes to efficiently accelerate close rate

Proprietary claims administration system

Retain small percentage of external adjusters for surge demand

Investing in technology: Device agnostic, digitally enabled distribution



Socially Conscious





- Download policy documents
- Track certain types of claims
- Get a Quote

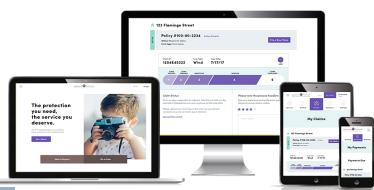




- Insurance Content Authority
- Prepare, Protect, Recover, Learn
- Get a Quote

Southern Oak





AonEdge **Partners** Johnson & Johnson HERITAGE Insurance QBE People'sTrust BRISTOL WEST merican Bankers ROCKETMG/ TRAVELERS CITIZENS STILLWATER KEMPER Auto & FLORIDA FENINSULA WRIGHT **FOREMOST** Plymouth Rock 常Hull *AMWINS 000 **PROGRESSIVE**

AssuranceAmerica

Lemonade Side ORANGE

- Download policy documents
- Track certain types of claims
- Get a Quote

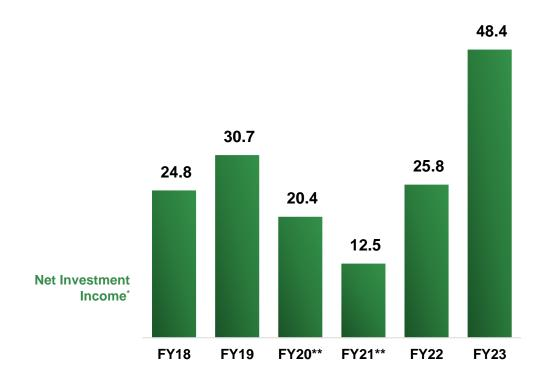
Investments



Investments

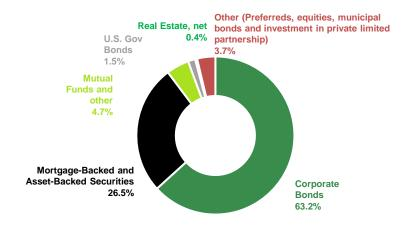
Net investment income

(\$million)



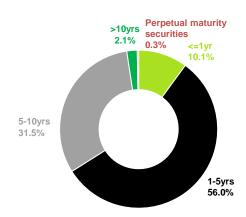
Investment Portfolio

(\$1.4B as of 9/30/24)



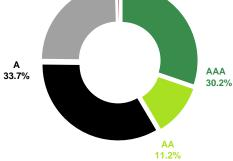
Fixed maturities







Average Rating (A+)

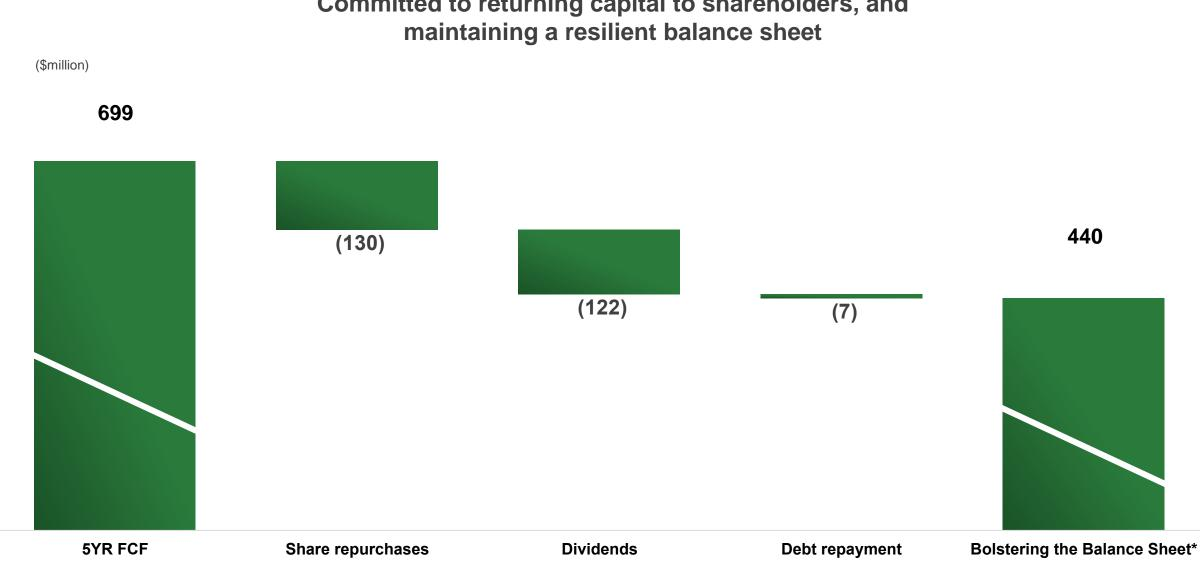


^{*} Includes interest earned on cash and cash equivalents and restricted cash and investment income earned on real estate investments. Net of custodial fees, investment accounting, advisory fees and expenses associated with real estate investments.

^{**} NII decrease primarily due to lower yields on cash and fixed-income investments during 2020 and 2021.

Capital deployment

Committed to returning capital to shareholders, and



^{*5} YR FCF (period ending 2023) less share repurchases, dividends, repayment of debt. *FCF is defined as operating cash flow minus CAPEX

Third Quarter 2024 Results



Third Quarter 2024 Results

3Q24 results

- Loss per common share of \$0.57; adjusted* loss per common share of \$0.73
- Direct premiums written of \$574.4 million, up 8.0% from the prior year quarter
- Book value per share of \$14.15, up 37.0% year-over-year; adjusted book value per share of \$15.76, up 12.6% year-over-year
- Total capital returned to shareholders of \$9.1 million, including \$4.4 million of share repurchases and a \$0.16 per share regular dividend

^{*} Reconciliations of such non-GAAP financial measures in this presentation to the most comparable GAAP financial measures can be found in the Company's earnings release for the third quarter of 2024, filed with the SEC as an exhibit to a Current Report on Form 8-K on October 24, 2024, and also available on the Company's website at https://universalinsuranceholdings.com under "Investors" with the subheading of "Earnings Releases."